

SACACAVEA DESIGNS

**NOTE:** Graphic files must be @ 150 dpi Finished Size. DO NOT send Flattened Files. Production can not manipulate the content, proportion or color of these files.

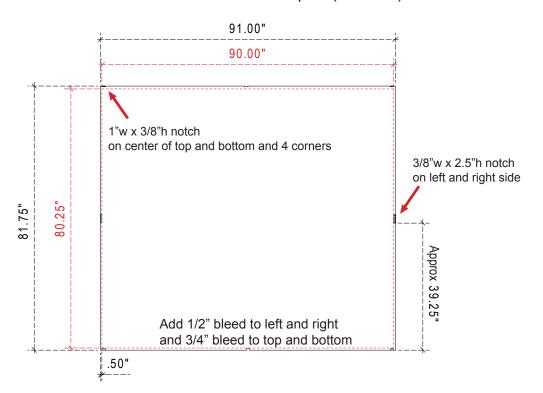
**Product Name:** VK-2114

Process: Colossus 8-Color

Material: Poly Knit 9

**Effective Date:** 09/20/13

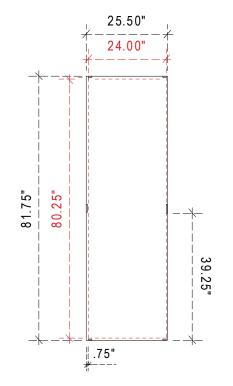
#### Backwall Tension Fabric Graphic (Included)



Finished Size: 91"w x 81.75"h Live Area: 90"w x 80.25"h

Sew 1/2" hook Velcro into front perimeter

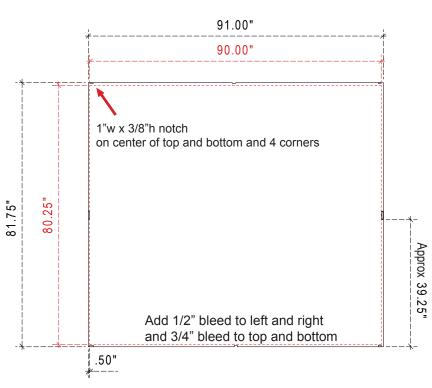
#### Banner Section Graphic (Included)



Finished Size: 25.5"w x 81.75"h Live Area: 24"w x 80.25"h

Sew 1/2" hook Velcro into front perimeter

# Backwall Large Section Graphic (Included)



Finished Size: 91"w x 81.75"h Live Area: 90"w x 80.25"h

Sew 1/2" hook Velcro into front perimeter



# Sacagawea Backwall Accessories (Counter/Monitor)

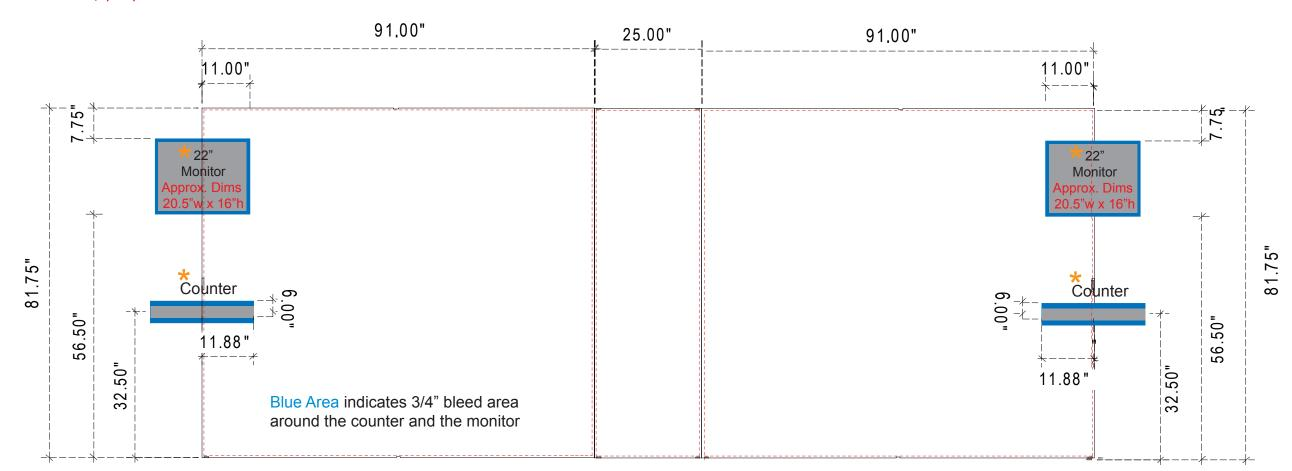
**Product Name:** VK-2114

Process: Colossus 8-Color

Material: Poly Knit 9

**Effective Date:** 09/20/13

**NOTE:** Graphic files must be @ 150 dpi Finished Size. DO NOT send Flattened Files. Production can not manipulate the content, proportion or color of these files.



**NOTE:** When adding Monitors and Counters to the Sacagawea unit, portions of the graphic will be covered. Please design graphic layout according to suggested locations.

-See Header Graphic Dims for header locations.

**NOTE:** These dimensions are for graphic layout purposes. Graphic needs to be cut and test fitted to Sacagawea frame.





**NOTE:** Graphic files must be @ 150 dpi Finished Size. DO NOT send Flattened Files. Production can not manipulate the content, proportion or color of these files.

Single Sided: NO Double Sided: YES

# **Fabric Option**

Knit 9 Unprinted Twill

### **Print/Cut Size**

117" (w) X 38" (h) 116.5" (w) X 37.5" (h)

### **Final Size**

116" (w) X 19" (h) 115.5" (w) X 18.75" (h)

### **Zipper Length**

115.5" 115.5"

# **Sewing Instructions:**

Zipper sewn across top. Seam sides using a 1/2" seam. Test hang on frame.

rest hang on frame.

**Product Name:** VK-2114

**Process:** See Below

Material: See Below

**Effective Date:** 09/20/13





**NOTE:** Graphic files must be @ 150 dpi Finished Size. DO NOT send Flattened Files. Production can not manipulate the content, proportion or color of these files.

**Product Name:** VK-2114

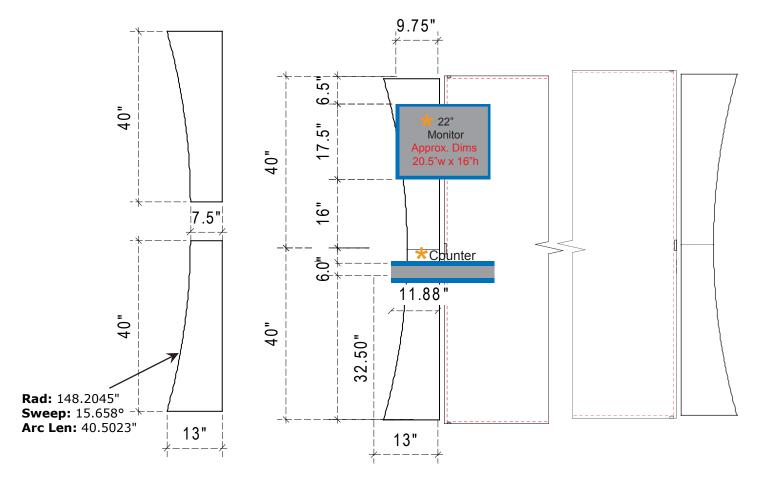
**Process:** Direct Print

Material: 1/8" Sintra or Plex

**Effective Date:** 09/20/13

A small portion of your graphic(s) may be hidden by monitor and counter. Please use these diagrams to position your graphics correctly.

Convex Wing for P-Series 20' Unit includes (2) Bottom Panels and (2) Upper Panels



Mobile products for extraordinary lives.

Palm pré
Thirsing sheed is a leastful folio.
We create.

We create.

We create.

Page 4 of 5

**NOTE:** These dimensions are for graphic layout purposes. Graphic needs to be cut and test fitted to Sacagawea frame.



# Sacagawea **Pedestal Insert** Dims VK-2114 Model MOD-1243

**Product Name:** VK-2114

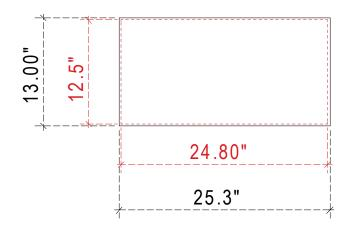
**Process:** Direct Print

Material: 1/8" Sintra

**Effective Date:** 07/22/13

**NOTE:** Graphic files must be @ 150 dpi Finished Size. DO NOT send Flattened Files. Production can not manipulate the content, proportion or color of these files.

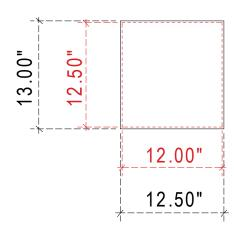
Pedestal Front Insert Material: 1/8" Sintra



Finished Size: 25.3"w x 13"h Graphic live area: 24.8"w x 12.5"h

Add 1/4" bleed around perimeter

Pedestal Side Insert Material: 1/4" Sintra



Finished Size: 12.5"w x 13"h Graphic live area: 12"w x 12.5"h

Add 1/4" bleed around perimeter